

"HENRI COANDA" AIR FORCE ACADEMY ROMANIA



"GENERAL M.R. STEFANIK" ARMED FORCES ACADEMY SLOVAK REPUBLIC

INTERNATIONAL CONFERENCE of SCIENTIFIC PAPER AFASES 2012 Brasov, 24-26 May 2012

OVER TEMPERING OF ARMOX ARMORED STEELS AT THEIR SECONDARY PROCESSING

Igor BARÉNYI*, Ondrej HÍREŠ*, Peter LIPTÁK*

* Faculty of Special Technology, Alexander Dubcek University of Trencin, Slovakia

Abstract: ARMOX steels are made by specific production process finished with rolling ant then quenching and tempering. This specific treatment brings excellent mechanical properties of these steels as are high hardness, tensile strength and good toughness. The producer of ARMOX steels recommend their secondary processing (cutting, welding, shaping) at temperatures lower than 200°C due to over tempering and degradation of mechanical properties in heat affected areas. The paper describes the mechanism and reason of this degradation.

Keywords: Armox armoured steels, over tempering, degradation of mechanical properties

1. INTRODUCTION

Armox steels production process consists of few important steps to reach their required mechanical properties. First step is continuous casting of slabs with using of ore with high chemical purity. The next step is rolling of the slabs at temperature about 1250° C to refine its microstructure – austenitic grains. Then the slabs are solution annealed at temperature about 850°C. Most important are two final steps – quenching and tempering. The slabs are quenched in continuous furnace from the temperature about 1000° C to harden the steel and finally low tempered at 200° C – 500° C in order to make the hardened steel tougher [1].

The microstructure resulting from this treatment is fine tempered martensite (fig. 1).

The producer of ARMOX steels recommend their secondary processing (cutting, welding, bending and others) at temperatures lower than temperature of tempering (usually 200°C) due to accidental

over tempering and degradation of mechanical properties in heat affected areas.




Fig. 1 Microstructure of Armox 440

2. OVER TEMPERING OF ARMOX STEELS

Break the recommendation of the producer described before leads to over tempering and therefore to creation of heat affected zones (HAZ) with degraded mechanical properties, hardness mainly.

The reason of degradation lies in microstructure change and could be described with help of tempering theory of steels.

The tempering process has four stages according to occurred temperature [2].

For low tempering are important first two 200°C) stage (about mainly. First is characterized with coherent carbon precipitation from martensite in a form of ε phase (Fe₂C, Fe_{2.4}C). Decrease of over saturation of martensite with carbon leads to hardness decrease. This change is noticeable at steel with relative higher carbon content.

Also diffusion process of some alloying elements start at that temperature and these may start precipitating from martensite and then make the steel less hard.




Fig. 2 Microstructure of Armox 440 affected by over tempering with temperature below A_1 (mg. 500x)

There is shown a microstructure of Armox 440 affected by over tempering with temperature below A_1 (app. 500°C) on fig. 2. The microstructure is prepared from the sample of welding joint and shown the area in the middle of HAZ (heat affected area).

Scientific sources indicate a decrease of hardness from 47.6 HRC to 28.6 HRC (40%) by exposure the ARMOX 440 armored steel with temperature about 650°C for 5 minutes. Tensile strength decreases from 1476 MPa to 451 MPa (70%) at the same conditions [3].

3. EXPERIMENT REALIZATION

There was realized experimental measurement to describe the affection of origin Armox 440 with temperature over tempering temperature specified by producer. For experiment was used Vicker's Hardness Test according to EN ISO 6507-1. Parameters of test were chosen as follows: Load F=4,903 N, Time of indentation t = 4 s.

Microhardness HV0,5 was measured on the cross section of the welded joint through HAZ (heat affect area), weld metal and back to HAZ on the opposite side of the sample. The hardness of base material was measured outside the HAZ in the area unaffected by temperature. Measured values are shown in table 1 and graphically presented in fig. 3.

Tab. 1 Values of HV0,5 in cross section of Armox 400 weld joint and base material

Measurement no.	1	2	3	4	5	6	7	8	9
Sample 1	430	410	386	377	367	346	301	486	520
Sample 2	429	427	400	386	351	342	329	415	482
Sample 3	389	366	351	321	306	400	476	588	506
Measurement no.	10	11	12	13	14	15	16	17	18
Sample 1	501	206	187	506	438	387	324	345	367
Sample 2	594	249	239	484	518	316	397	400	331
Sample 3	387	201	489	524	303	336	327	353	398
Measurement no.	19	20	21	22	23	24	25	Base material	
Sample 1	397	400	425	446	451	457	454	458	
Sample 2	358	381	404	426	436	460	457	465	
Sample 3	394	413	425	441	453	462	468	472	

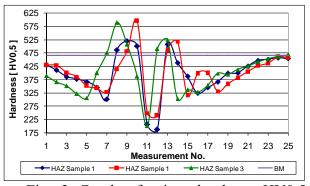


Fig. 3 Graph of micro hardness HV0.5 through HAZ in comparison with the hardness of BM



"HENRI COANDA" AIR FORCE ACADEMY ROMANIA



"GENERAL M.R. STEFANIK" ARMED FORCES ACADEMY SLOVAK REPUBLIC

INTERNATIONAL CONFERENCE of SCIENTIFIC PAPER AFASES 2012 Brasov, 24-26 May 2012

Imprints from 1 to 7 (and 15 to 25) were made in area of HAZ affected by temperatures below A_1 (without recrystallization). Hardness decreases slowly in proportion to affecting temperature.

Imprints from 8 to 10 (and 13 to 14) were made in area of HAZ by temperature over A1. The recrystallization occurs in this area; therefore the microstructure became very coarse martensitic structure. Hardness increases very noticeably, but the area of material became brittle by this change in microstructure.

Imprints 11 and 12 were made in area of welded metal; therefore the hardness is very low with values about level of hardness of used consumable material.

Values in the brackets show numbers of imprints in corresponding areas on the other side of welded joint.

4. CONCLUSIONS

The study of microstructure and also Vicker's micro hardness test provides results confirming degradation noticeable of mechanical properties (hardness, tensile strength) in areas of material affected by over tempering. Parameters of tempering (temperature and time) are chosen very carefully by the producer of ARMOX 440 to achieve specific required high mechanical properties. Additional exposure of the material to temperatures over tempering temperature

causes the accidental continue of tempering process and therefore the degradation of mechanical properties of the material. The intensity of degradation rises proportionally with increase of temperature level and time of exposure.

This effect certainly occurs in others armored steels of ARMOX kind or steels produced by similar way like ARMOX steels are (e.g. SECURE steels). These steels are used in military and civil areas to provide more security to protect human life and valuable vehicles, devices or buildings. Therefore there is important need for further research in this area to find the way how to minimize described negative effect.

REFERENCES

- 1. SSAB Oxelosund Sweden: *The steel book*. Sweden, 2008. [online]. Available: <u>http://www.ssab.com</u>
- Skočovský, P. a kol..: Náuka o materiáli pre odbory strojnícke.. Universitiy of Zilina (2006).
- 3. Kulmann, N.A.: *Metallurgical Characterization of Armor Alloys for the Development and Optimization of Induction Bending Procedures.* The Ohio State University, USA, 2011.
- Híreš, O., Barényi, I., Bačík, S., Vavrík, R., Útly, M.: Welding of ARMOX Steels: Microhardness Tests. Výskumná správa č. 8, Trenčín, 2011